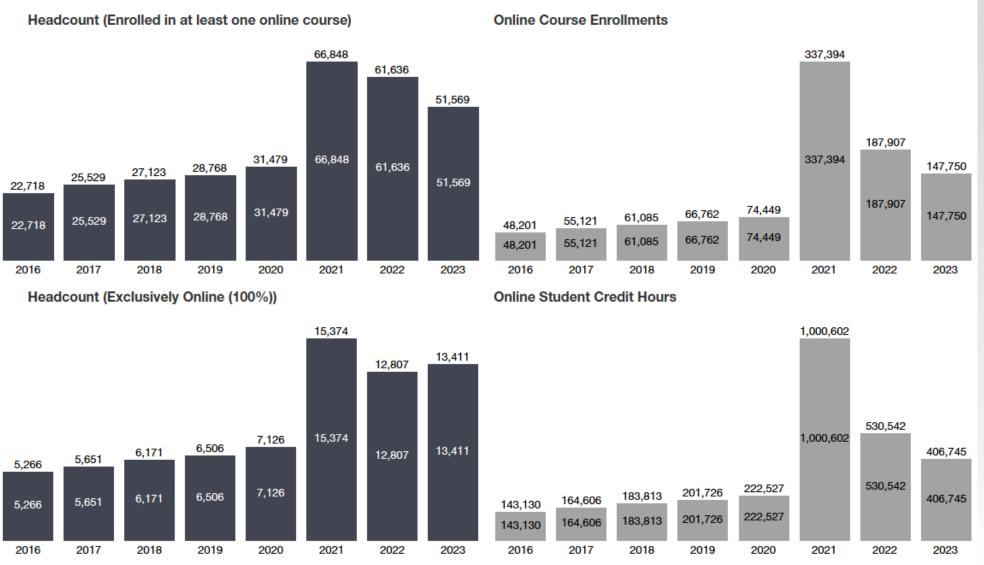


# Online Enrollment



### FY 2016 to FY 2023

Online courses defined by online delivery, defined in 2023 CU Data Governance

Online Courses include
Student credit hours where
there are no instructional
expectations for student
attendance at a physical
location. Online courses
based on instruction mode
('OL','OS','OA','OT','DL','S
O','R','HR'). Denver and
Anschutz exclude Remote
courses ('R') from online
courses.

FY 2020-21 was the first year during the COVID pandemic.

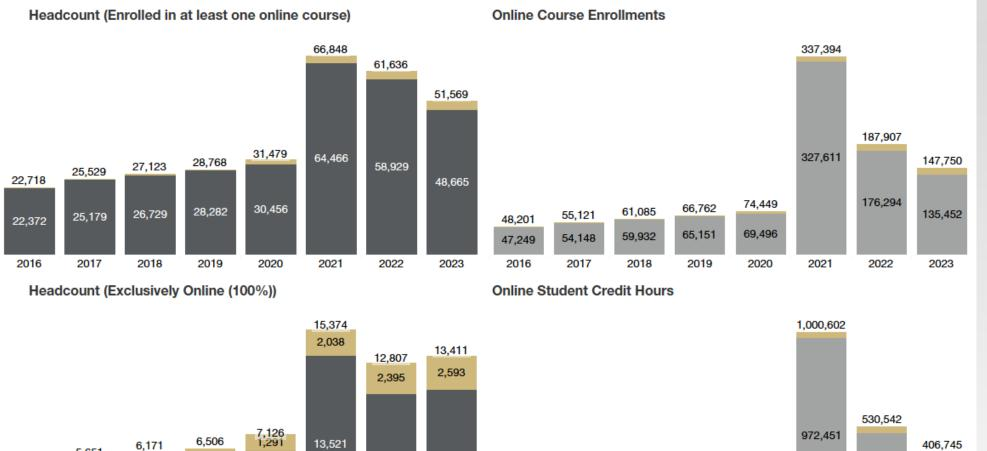






## Online Enrollment

Presidential Initiative Programs



10,972

2023

10,616

2022

6,297

2020

2021

6,118

2019

### FY 2016 to FY 2023

Online courses defined by online delivery, defined in 2023 CU Data Governance

Online Courses include Student credit hours where there are no instructional expectations for student attendance at a physical location. Online courses based on instruction mode ('OL','OS','OA','OT','DL','S O','R','HR'). Denver and Anschutz exclude Remote courses ('R') from online courses.

FY 2020-21 was the first year during the COVID pandemic.





5.896

2018

5,651

5,435

2017

5,266

5,010

2016



35

164,606

161,337

2017

143,130

140,085

2016

201,726

196,311

2019

183,813

180,039

2018

222,527

207,192

2020

2021

497,997

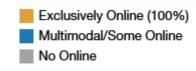
2022

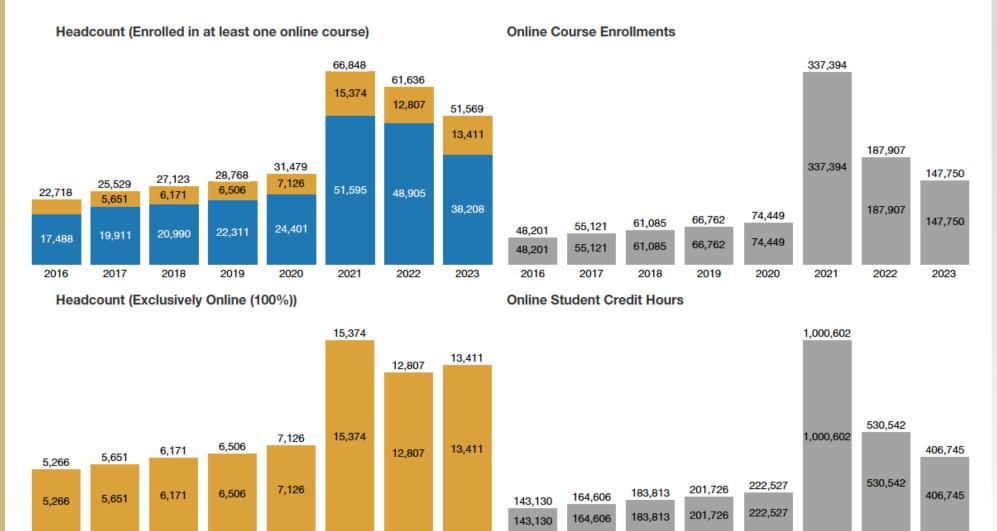
372,916

2023



## Online Enrollment





### FY 2016 to FY 2023

Online courses defined by online delivery, defined in 2023 CU Data Governance

Online Courses include
Student credit hours where
there are no instructional
expectations for student
attendance at a physical
location. Online courses
based on instruction mode
('OL','OS','OA','OT','DL','S
O','R','HR'). Denver and
Anschutz exclude Remote
courses ('R') from online
courses.

FY 2020-21 was the first year during the COVID pandemic.















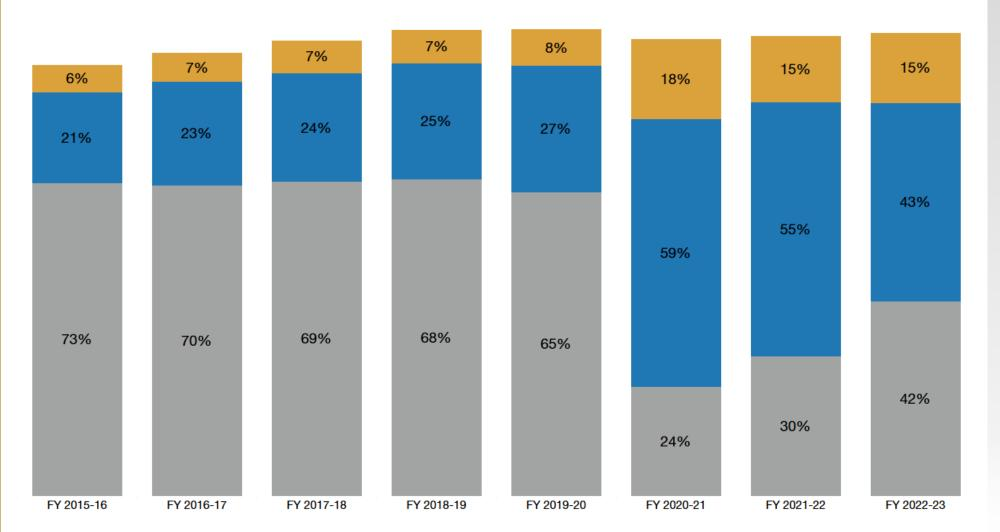






# Online Enrollment as Share of Total Enrollment





37

### FY 2016 to FY 2023 by fiscal year

Online courses defined by online delivery, defined in 2023 CU Data Governance

Online Courses include Student credit hours where there are no instructional expectations for student attendance at a physical location. Online courses based on instruction mode ('OL','OS','OA','OT','DL','S O','R','HR'). Denver and Anschutz exclude Remote courses ('R') from online courses.

FY 2020-21 was the first year during the COVID pandemic.

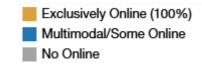


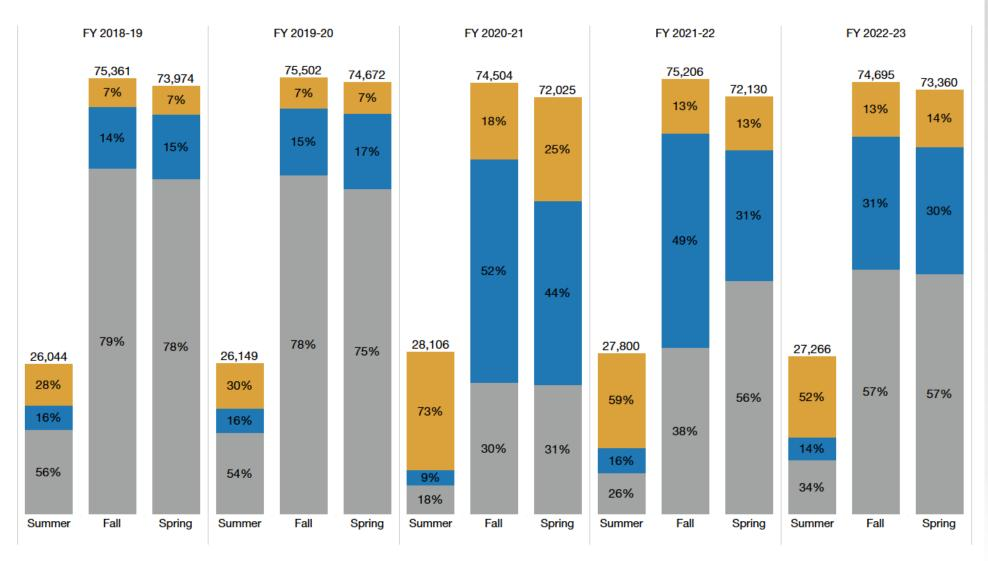






## Online Enrollment as Share of Total Enrollment





38

### FY 2019 to FY 2023 by term, fiscal year

Online courses defined by online delivery, defined in 2023 CU Data Governance

Online Courses include Student credit hours where there are no instructional expectations for student attendance at a physical location. Online courses based on instruction mode ('OL','OS','OA','OT','DL','S O','R','HR'). Denver and Anschutz exclude Remote courses ('R') from online courses.

FY 2020-21 was the first year during the COVID pandemic.



