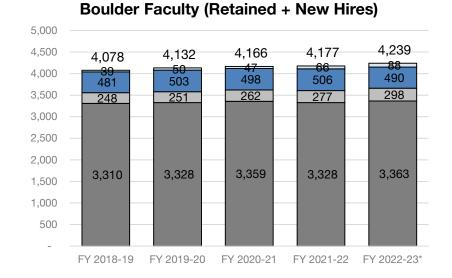
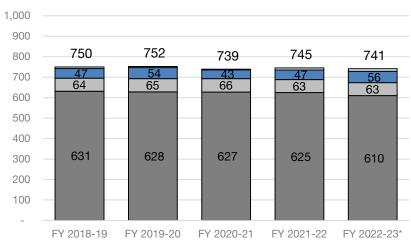
Non-URM Faculty Retained
 URM Faculty Retained
 Non-URM Faculty New Hires
 URM Faculty New Hires

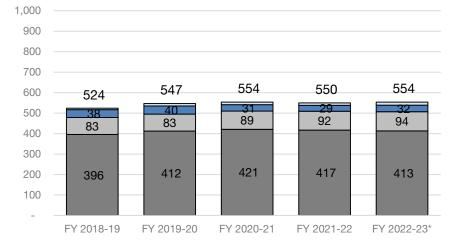
# Faculty | Retained + New Hires



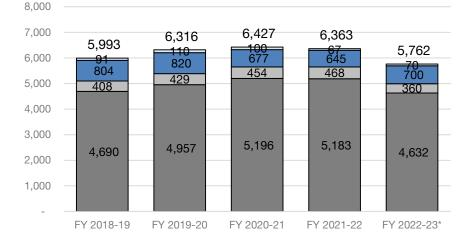
### **Denver Faculty (Retained + New Hires)**



### UCCS Faculty (Retained + New Hires)



### Anschutz Faculty (Retained + New Hires)



### 2018-19 to 2022-23

STRATEGIC METRIC

WITH 2026 GOAL

URM (Under-Represented Minority) is defined uniquely at each campus based on the campus population.

Faculty includes all nontemporary employees who were active on the last day of the prior time period.

Supplemental faculty and other faculty have been excluded.

FY 2022-23 final data as of August 2023.

2023.08

<u>2</u>~2

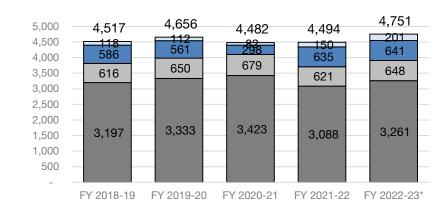


Non-URM Staff Retained
 URM Staff Retained
 Non-URM Staff New Hires
 URM Staff New Hires

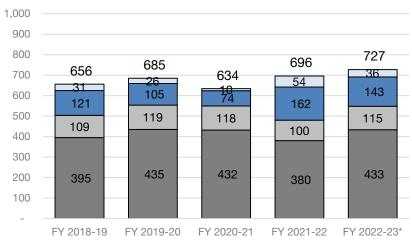
# Staff | Retained + New Hires

STRATEGIC METRIC WITH 2026 GOAL

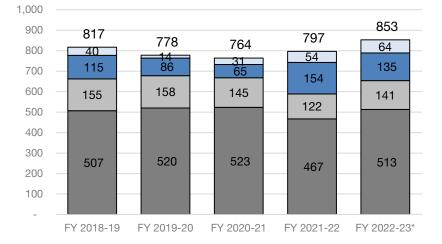
### **Boulder Staff (Retained + New Hires)**



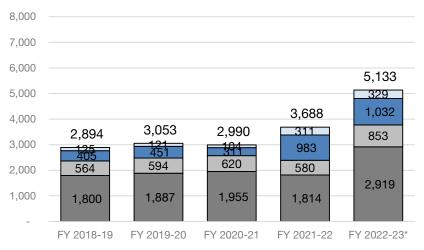
### **Denver Staff (Retained + New Hires)**



### UCCS Staff (Retained + New Hires)



### Anschutz Staff (Retained + New Hires)



### 2018-19 to 2022-23

URM (Under-Represented Minority) is defined uniquely at each campus based on the campus population.

Faculty includes all nontemporary employees who were active on the last day of the prior time period.

# FY 2022-23 final data as of August 2023.

<u>2</u>~2

University of Colorado Boulder | Colorado Springs | Denver | Anschutz Medical Campus

# Faculty Retention | Percentage URM

123

### STRATEGIC METRIC WITH 2026 GOAL

### 2018-19 to 2022-23

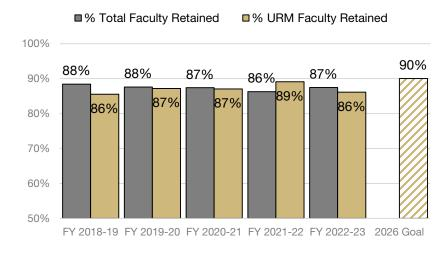
**URM** (Under-Represented Minority) is defined uniquely at each campus based on the campus population.

Faculty includes all nontemporary employees who were active on the last day of the prior time period.

Supplemental faculty and other faculty have been excluded.

FY 2022-23 final data as of August 2023.

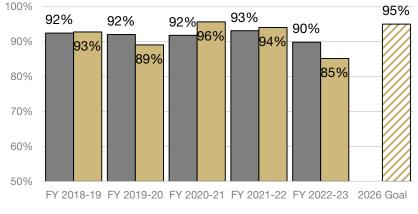
### Boulder



### Denver

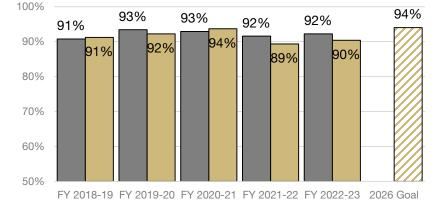


■% URM Faculty Retained ■% Total Faculty Retained



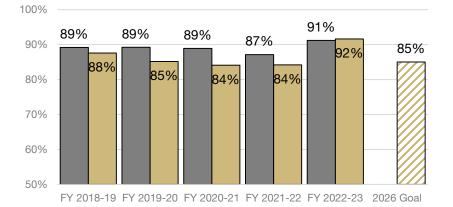
## UCCS

■% URM Faculty Retained ■% Total Faculty Retained



### Anschutz

■% URM Faculty Retained ■ % Total Faculty Retained

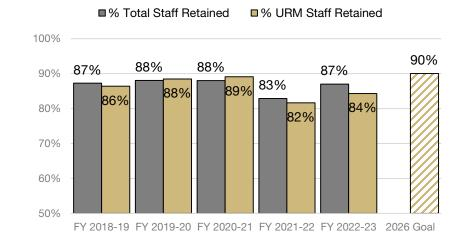


2<sup>7</sup>2



# Staff Retention | Percentage URM

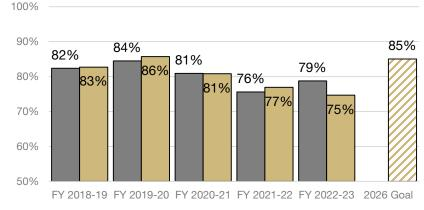
### Boulder



#### Denver

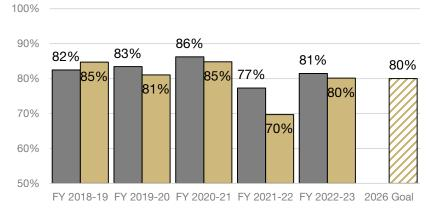
% URM Staff Retained

■% Total Staff Retained



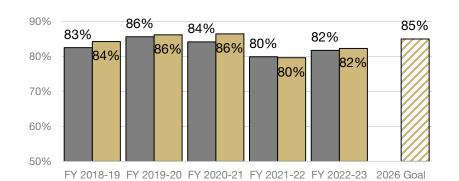
### UCCS

■% URM Staff Retained ■% Total Staff Retained



### Anschutz

■% Total Staff Retained % URM Staff Retained



2018-19 to 2022-23

**URM** (Under-Represented Minority) is defined uniquely at each campus based on the campus population.

Faculty includes all nontemporary employees who were active on the last day of the prior time period.

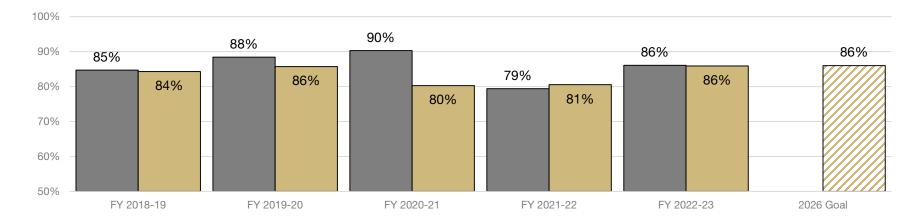
#### FY 2022-23 final data as of August 2023.

577

<u>2</u>~2

100%

# System Administration | Employee Retention & New Hires

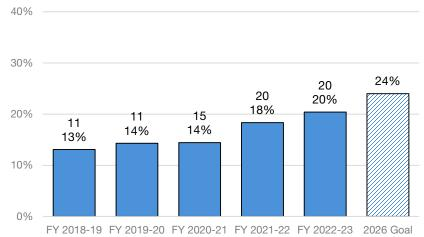


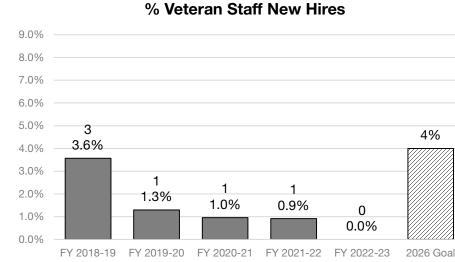
129

### Staff Retention Rates

■ % Total Staff Retained ■ % URM Staff Retained

### % URM Staff New Hires





### STRATEGIC METRIC WITH 2026 GOAL

### 2018-19 to 2022-23

System Administration URM (Under-Represented Minority) includes:

- American Indian or Alaskan Native
- Black or African
  American
- · Hispanic or Latino
- Native Hawaiian or Other Pacific Islander
- More than one race (with underlying categories listed above)

Veteran includes all categories of Protected Veterans as self-reported in HCM.

FY 2022-23 final data as of August 2023.

2023.08

<u>ر کر</u>

