

### **User Registration Guide**

> Find the scenario below that applies to you and follow the steps provided to complete registration.

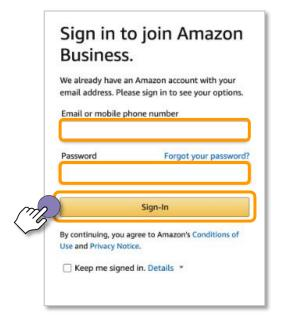
Step 1
Navigate to Amazon Business

Just click on the amazon business tile in your eProcurement system and you are ready to start shopping!



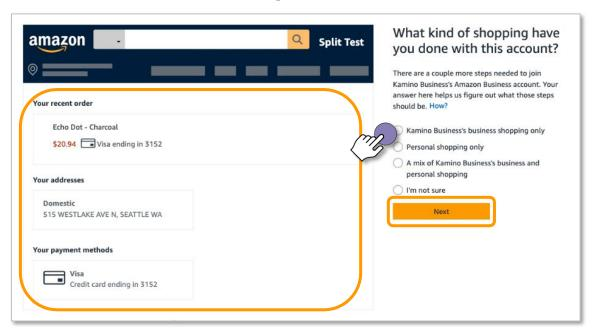
Scenario: Company email address used on Amazon for business ordering Email address is currently tied to an Amazon.com account Convert existing account to an Amazon Business account Only recommended for users who have NOT made personal purchases on their account

You will be prompted to sign in to your existing Amazon.com account using the pre-populated email





# Review your account information and indicate what kind of shopping you have done on your account



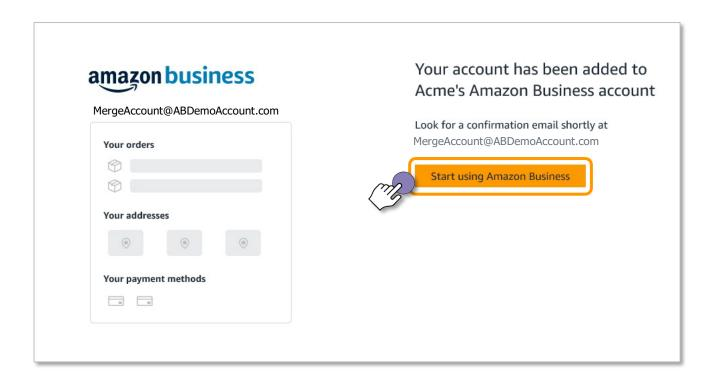
## Confirm whether or not you wish to add your Amazon.com account to the organization's centralized Amazon Business account



Click Start Using Amazon Business and you are ready to go!







Click Start Using Amazon Business and you are ready to go!

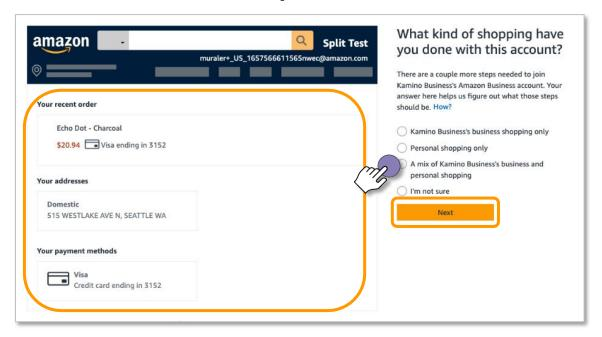


#### Scenario: Company email address used on Amazon for personal ordering Email address is currently tied to an Amazon.com account Create a separate business user account

You will be prompted to sign in to your existing Amazon.com account using the pre-populated email

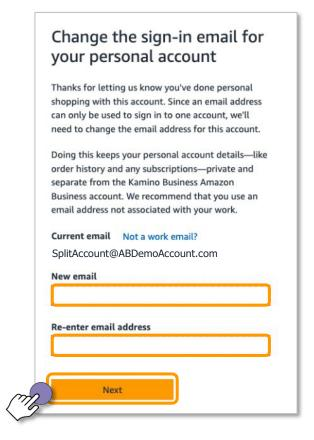
Sign in	to join Amazoı
Busines	s.
사람들은 아이들은 사람들이 얼마나 아니다.	an Amazon account with your lease sign in to see your option
Email or mobile	phone number
Password	Forgot your passwo
	Sign-In
By continuing, you Use and Privacy N	agree to Amazon's Conditions o

Review your account information and indicate what kind of shopping you have done on your account

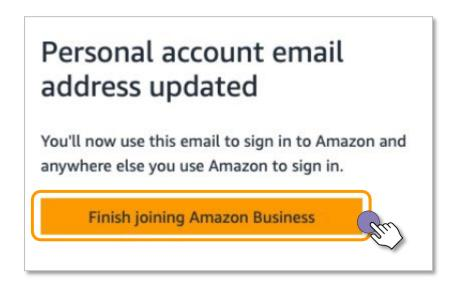




#### Change the sign-in email address for your personal Amazon.com account

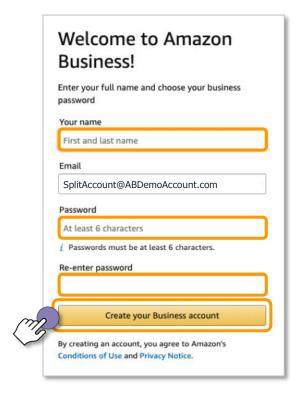


#### Click Finish joining Amazon Business to create your business user account

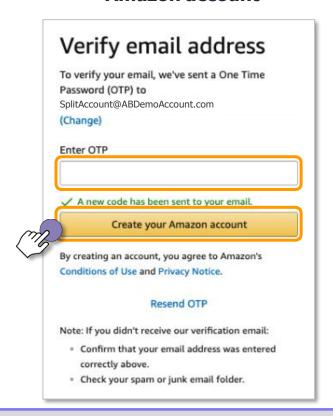




#### Enter your name, create a password and click Create your Business account



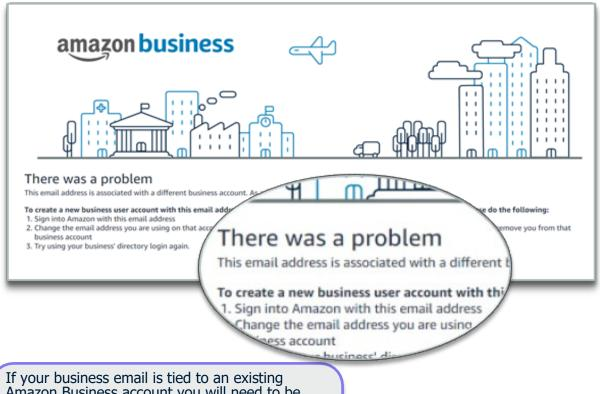
#### Verify your email address by entering the OTP sent to you and click Create your Amazon account



Click Start Shopping to navigate to your Amazon Business homepage!

# Scenario: Company email address used to create or join a separate Amazon Business account Email address is currently tied to another Amazon Business account

# Rogue Amazon Business account users will receive an error message when attempting to punchout



Amazon Business email is tied to an existing Amazon Business account you will need to be removed from that account separate your personal order history from your work email. The email you designate at this time will be used to access your previous account moving forward, including order history, saved payments, and shipping addresses.

