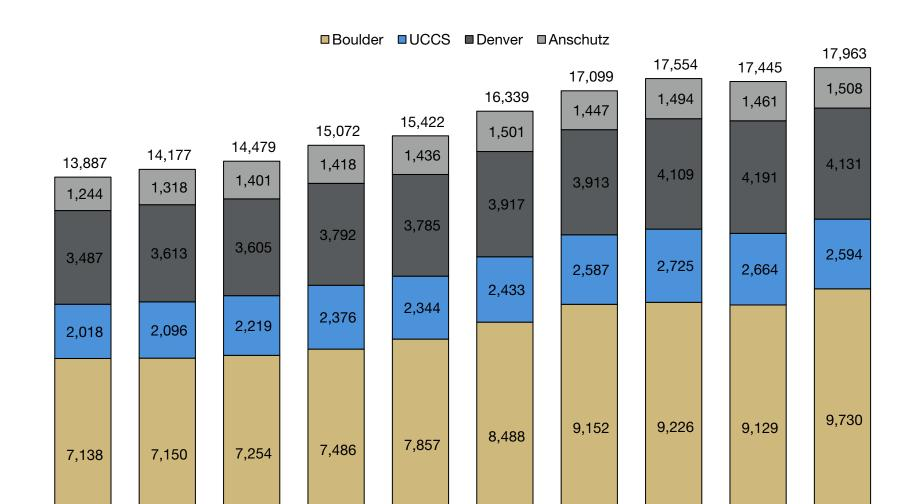


Degree Recipients



FY 2014 to FY 2023

159,000+

Degree Recipients

CU awarded graduate and undergraduate degrees to more than 15,000 students in each of the past five years.

FY 2023-24 degrees will be available in September 2024.





2013-14



2014-15

2015-16

2016-17

2017-18

2018-19

45

2019-20

2020-21

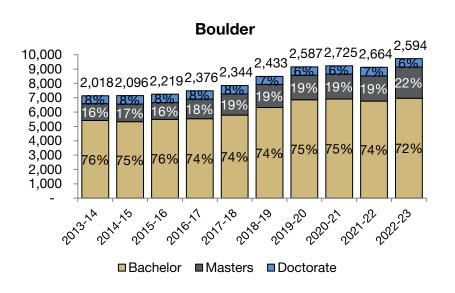
2021-22

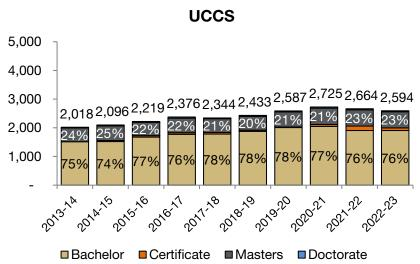
2022-23

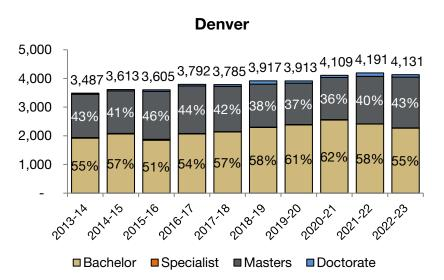


Degree Recipients by Degree Level

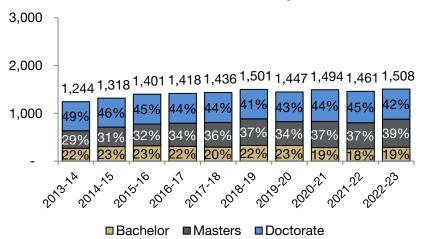
46











FY 2014 to FY 2023

159,000+
Degree Recipients

CU awarded graduate and undergraduate degrees to more than 15,000 students in each of the past five years.

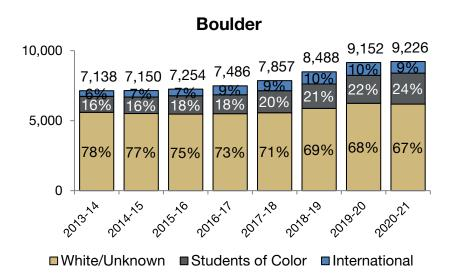
FY 2023-24 degrees will be available in September 2024.

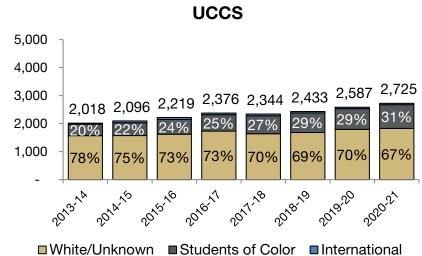




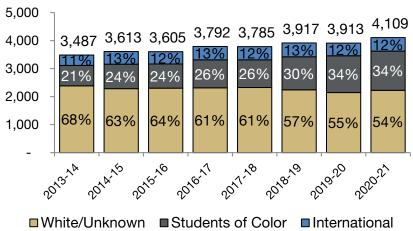


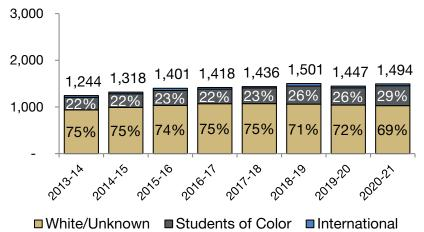
Degree Recipients by Race/Ethnicity





Denver Anschutz Medical Campus





FY 2014 to FY 2023

159,000+

Degree Recipients

 CU awarded undergraduate and graduate degrees to more than 15,000 students in each of the past five years.

Students of Color includes:

- American Indian or Alaskan Native
 - · Asian American
- Black or African American
- · Hispanic or Latino
- Native Hawaiian or Other Pacific Islander
- More than one race

FY 2023-24 degrees will be available in September 2024.



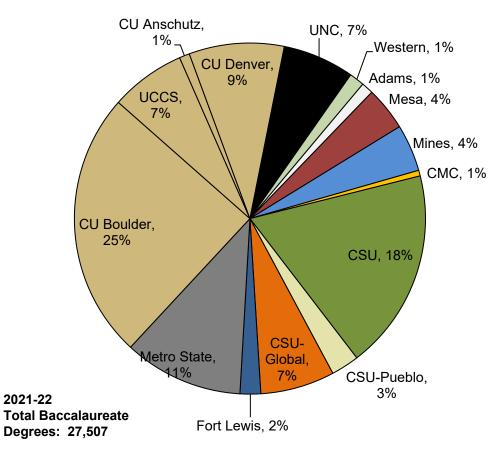


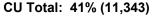
47



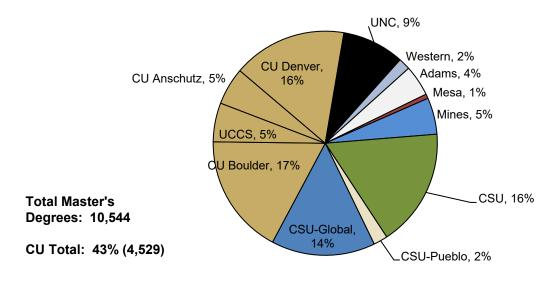
Share of Statewide Degrees Awarded by Public Institutions

Baccalaureate Degrees

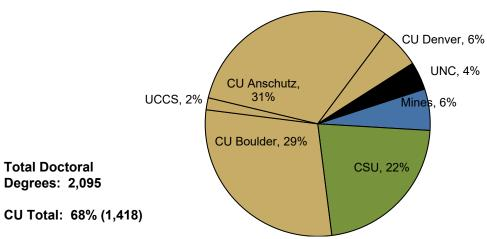




Master's Degrees



Doctoral Degrees





Total Doctoral

Degrees: 2,095