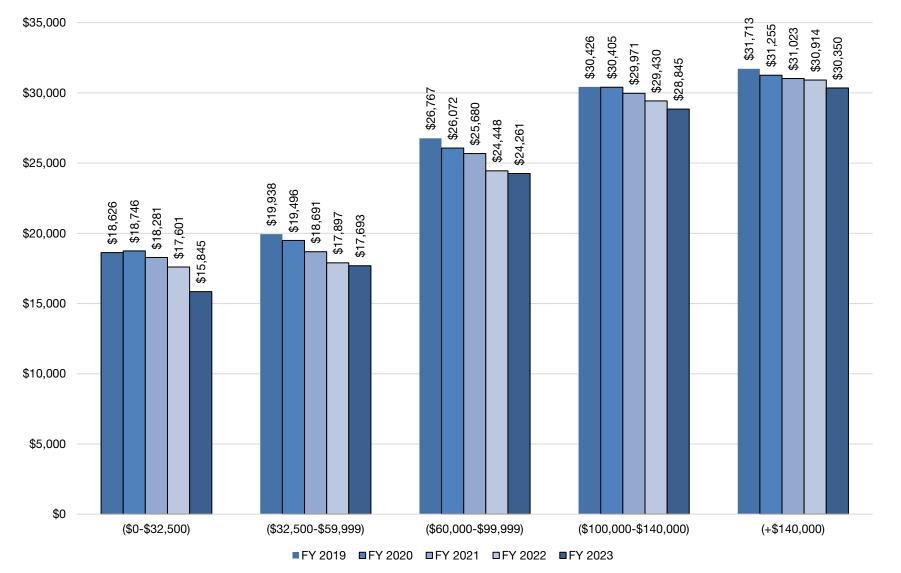
Out-of-Pocket Costs - Boulder

Inflation adjusted to 2022 dollars



68

FY 2019 to FY 2023

Out-of-Pocket Costs are declining compared to inflation

- Calculation: Average
 Cost of Attendance
 minus Average Grant Aid
- Income range is based on Adjusted Gross Income.
- Inflation adjusted to 2022 dollars using CPI-Denver-Aurora-Lakewood https://data.bls.gov/time series/CUURS48BSA0





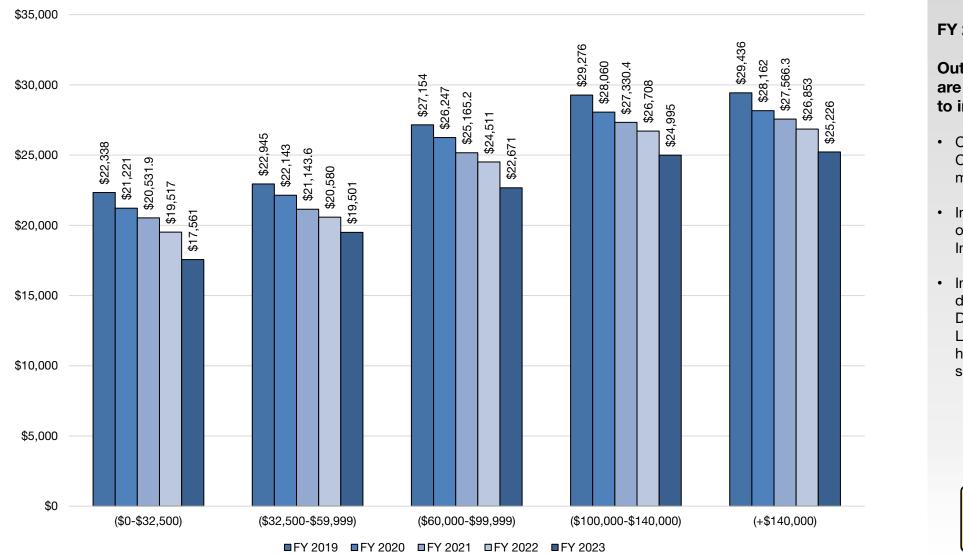
 \bigcirc

PILLAR 1: Affordability & Student Success

Source: CU System Office of Budget & Finance Presentation: CU System Institutional Research

Out-of-Pocket Costs - UCCS

Inflation adjusted to 2022 dollars



69

FY 2019 to FY 2023

Out-of-Pocket Costs are declining compared to inflation

- Calculation: Average
 Cost of Attendance
 minus Average Grant Aid
- Income range is based on Adjusted Gross Income.
- Inflation adjusted to 2022 dollars using CPI-Denver-Aurora-Lakewood https://data.bls.gov/time series/CUURS48BSA0





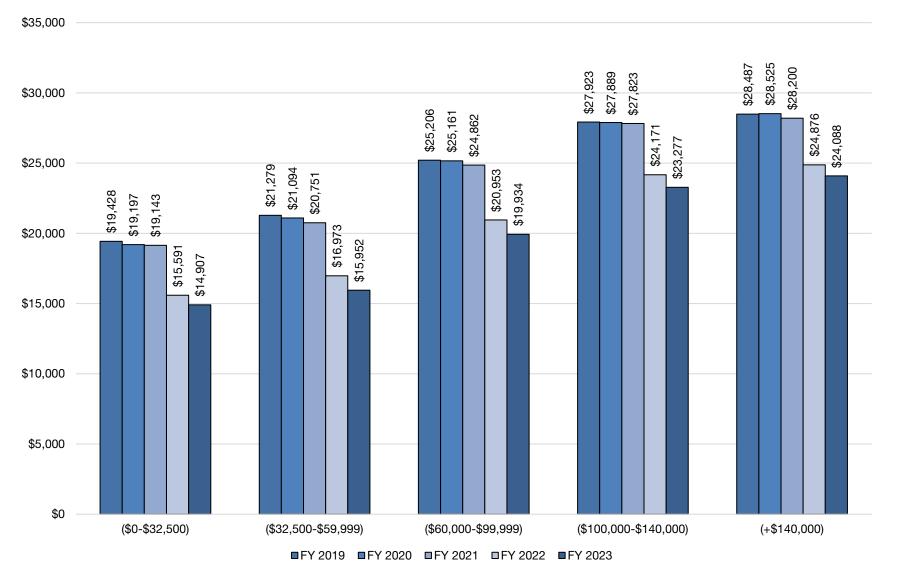
 \bigcirc

PILLAR 1: Affordability & Student Success

Source: CU System Office of Budget & Finance Presentation: CU System Institutional Research Averages apply to resident undergraduates applying for financial aid

Out-of-Pocket Costs - Denver

Inflation adjusted to 2022 dollars



70

FY 2019 to FY 2023

Out-of-Pocket Costs are declining compared to inflation

- Calculation: Average
 Cost of Attendance
 minus Average Grant Aid
- Income range is based on Adjusted Gross Income.
- Inflation adjusted to 2022 dollars using CPI-Denver-Aurora-Lakewood https://data.bls.gov/time series/CUURS48BSA0

Denver Note: Beginning in FY 2022, financial aid adjusted the COA calculations in costs for students with On-Campus Housing vs. Off-Campus Living with Parents, which lowered the average Cost of Attendance in financial aid data.



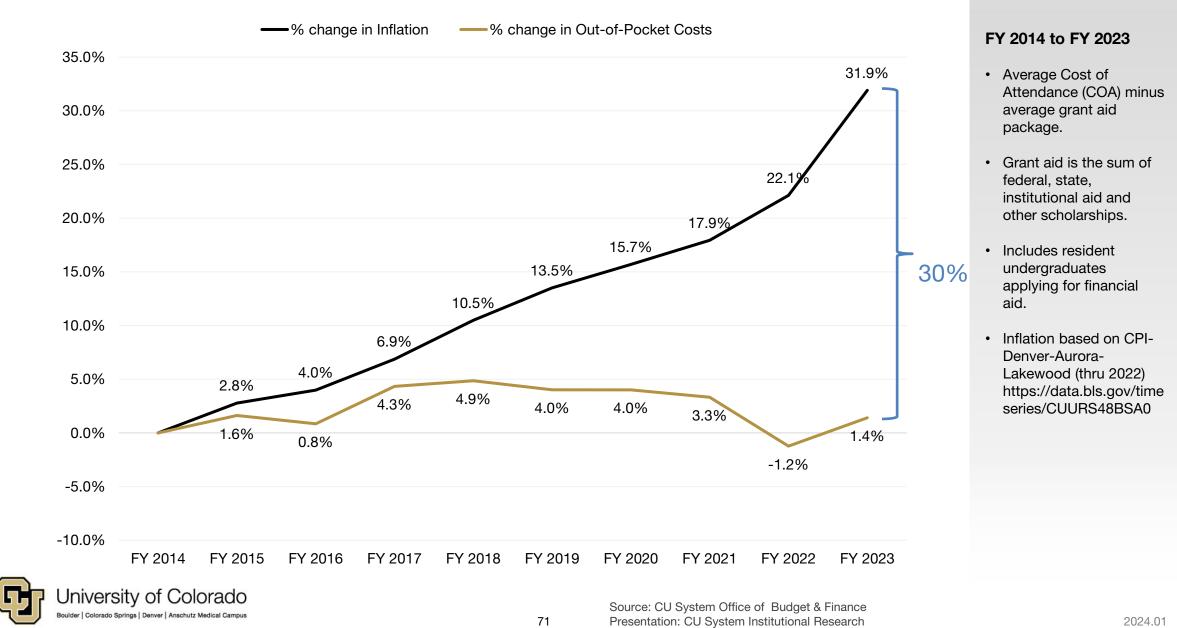
 \bigcirc

PILLAR 1: Affordability & Student Success

Source: CU System Office of Budget & Finance Presentation: CU System Institutional Research Averages apply to resident undergraduates applying for financial aid

Out-of-Pocket Costs – CU System

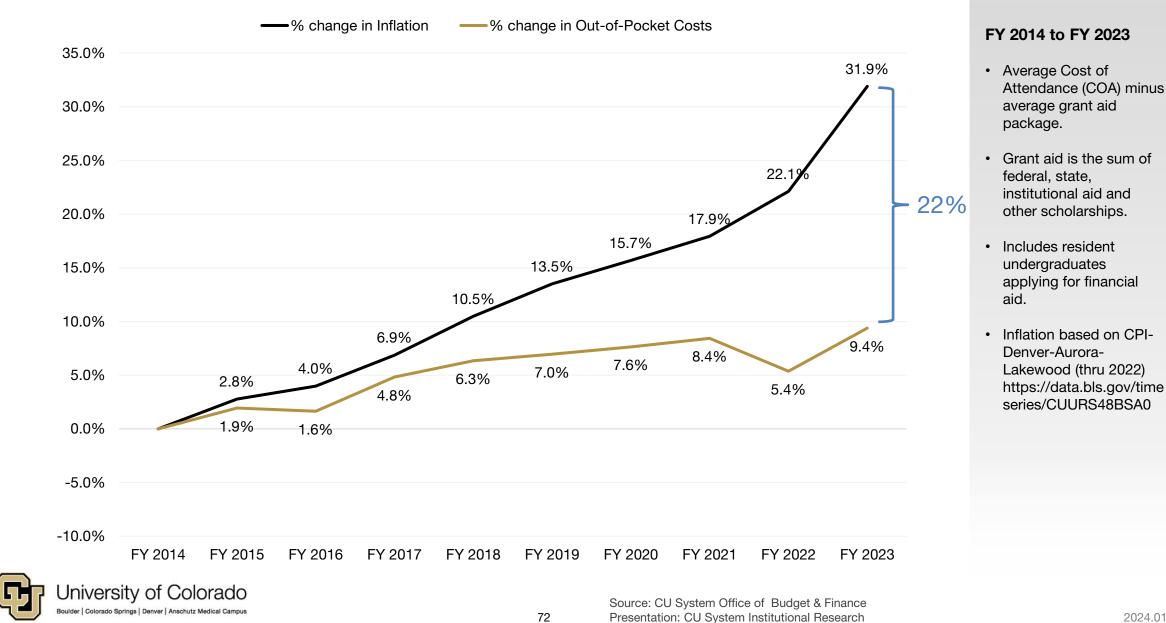
Resident students applying for financial aid with income < \$100,000



 \bigcirc

Out-of-Pocket Costs – CU System

Resident students applying for financial aid (all income groups)



PILLAR 1: Affordability & Student Success

 \bigcirc