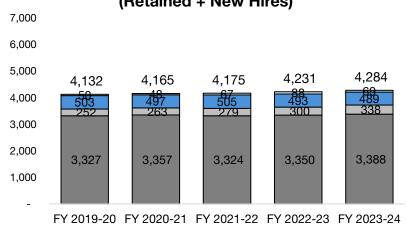


Faculty | Retained + New Hires

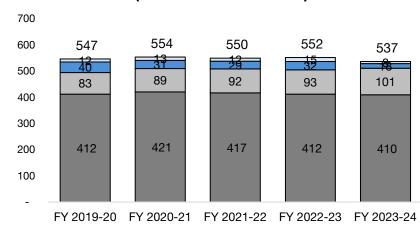




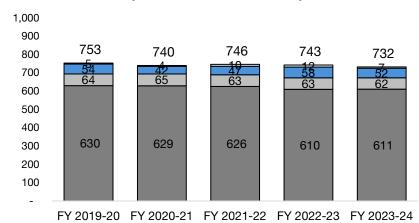
Boulder | Faculty Population (Retained + New Hires)



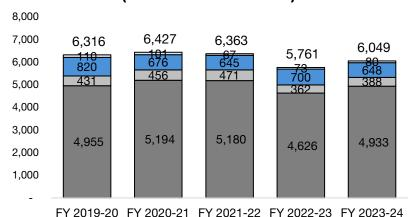
UCCS | Faculty Population (Retained + New Hires)




Denver | Faculty Population (Retained + New Hires)



Anschutz | Faculty Population (Retained + New Hires)







URM (Under-Represented Minority) is defined uniquely

at each campus based on

the campus population.

2019-20 to 2023-24

Faculty includes all nontemporary employees who were active on the last day of the prior time period.

Supplemental faculty and other faculty have been excluded.

120



■ Non-URM Staff Retained

- ■URM Staff Retained
- Non-URM Staff New Hires
- □ URM Staff New Hires

Staff | Retained + New Hires



2019-20 to 2023-24

URM (Under-Represented

at each campus based on

the campus population.

Faculty includes all non-

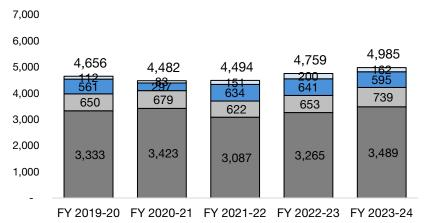
of the prior time period.

temporary employees who

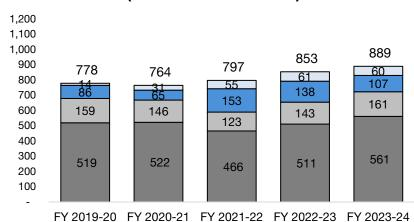
were active on the last day

Minority) is defined uniquely

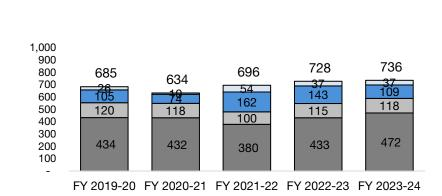
Boulder | Staff Population (Retained + New Hires)



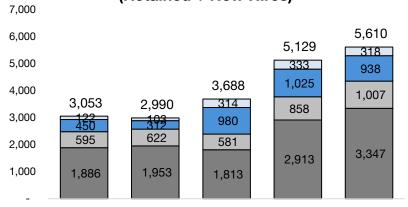
UCCS | Staff Population (Retained + New Hires)



Denver | Staff Population (Retained + New Hires)



Anschutz | Staff Population (Retained + New Hires)



FY 2019-20 FY 2020-21 FY 2021-22 FY 2022-23 FY 2023-24







Faculty Retention | Percentage URM

25%







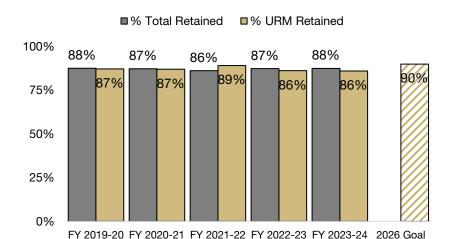




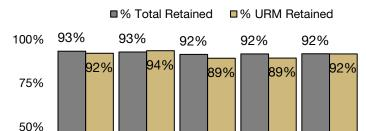








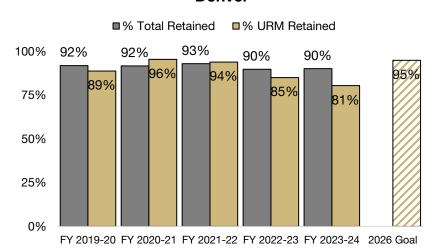
Boulder



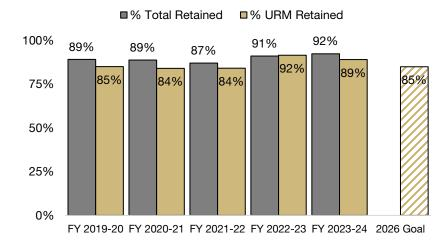
UCCS



Denver



Anschutz



2019-20 to 2023-24

URM (Under-Represented Minority) is defined uniquely at each campus based on the campus population.

Faculty includes all nontemporary employees who were active on the last day of the prior time period.

Supplemental faculty and other faculty have been excluded.





Staff Retention | Percentage URM

































































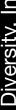
















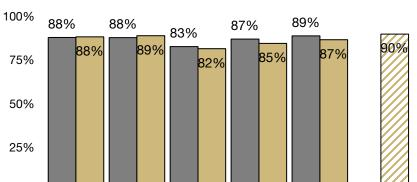




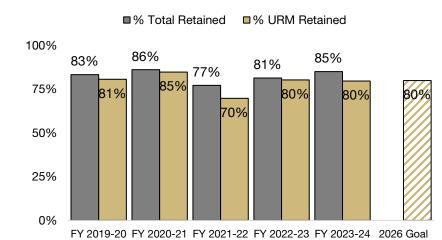
■ % Total Retained







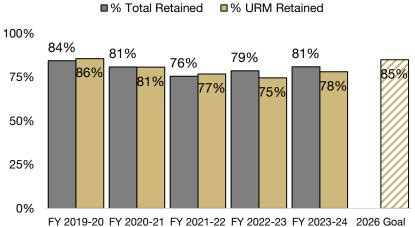
UCCS




Denver

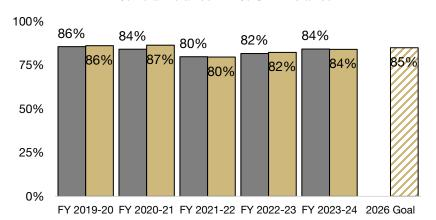
FY 2019-20 FY 2020-21 FY 2021-22 FY 2022-23 FY 2023-24 2026 Goal

■ % URM Retained

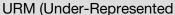


Anschutz









2019-20 to 2023-24

Minority) is defined uniquely at each campus based on the campus population.

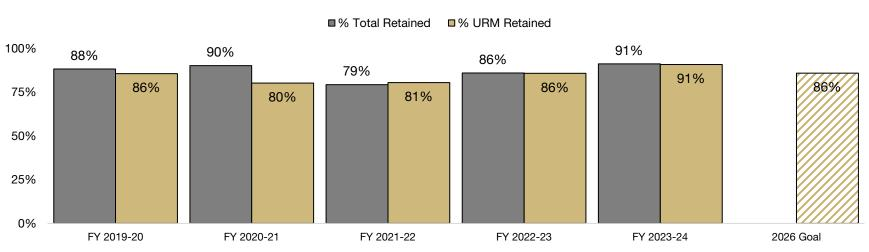
Faculty includes all nontemporary employees who were active on the last day of the prior time period.

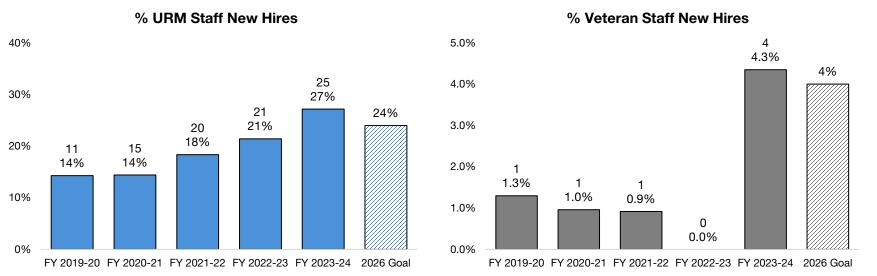


System Administration | Employee Retention & New Hires









2019-20 to 2023-24

System Administration URM (Under-Represented Minority) includes:

- American Indian or Alaskan Native
- Black or African American
- · Hispanic or Latino
- Native Hawaiian or Other Pacific Islander
- More than one race (with underlying categories listed above)

Veteran includes all categories of Protected Veterans as self-reported in HCM.

